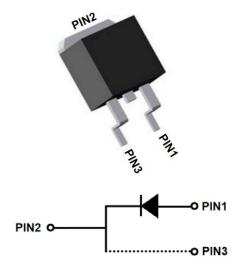


YJD112010BXGH

Silicon Carbide Schottky Diode

V _{RRM}	1200V
I _{F (135°C)}	15A
Q _c	58nC



Features

- Positive temperature coefficient
- Temperature-independent switching
- Maximum working temperature at 175 °C
- Unipolar devices and zero reverse recovery current
- Zero forward recovery current
- Essentially no switching losses
- Reduction of heat sink requirements
- High-frequency operation
- Reduction of EMI

Typical Applications

Typical applications are in power factor correction(PFC), solar inverter, uninterruptible power supply, motor drives, photovoltaic inverter, electric car and charger.

Mechanical Data

- Package: TO-263 Molding compound meets UL 94 V-0 flammability
- rating, RoHS-compliant, halogen-free
- Terminals: Tin plated leads
- Polarity: As marked

PARAMTETER	SYMBOL	UNIT	VALUE
Device marking code			D112010BXGH
Reverse voltage (Repetitive peak) @ T _j =25°C	V _{RRM}	V	1200
Reverse voltage (Surge peak) @ T _j =25°C	V _{RSM}	V	1200
Reverse voltage (DC) @ Tj=25°C	V _{DC}	V	1200
Continuous forward current @ $T_c=25^{\circ}C$		A	31.5
Continuous forward current @ Tc=135°C	IF		15
Continuous forward current @ T _c =155°C			10
Non-repetitive peak forward surge current @ $T_c=25^{\circ}C$, tp=10ms, Half Sine Wave	I _{FSM}	А	90
Power Dissipation@ T_c =25°C	6	w	153
Power Dissipation@ T _c =110°C	P _{TOT}	vv	66
i²t Value@ T _c =25°C ,tp=10ms	∫ i²dt	A ² S	40.5
Operating junction and Storage temperature range	T _j ,T _{stg}	°C	-55 to +175

■Maximum Ratings (T_c =25°C Unless otherwise specified)

1/5



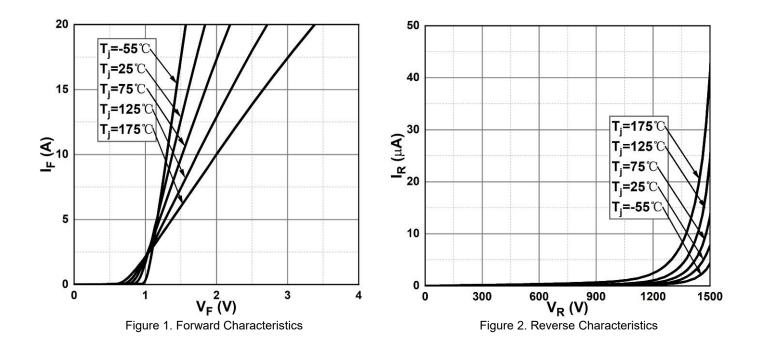
Electrical Characteristics

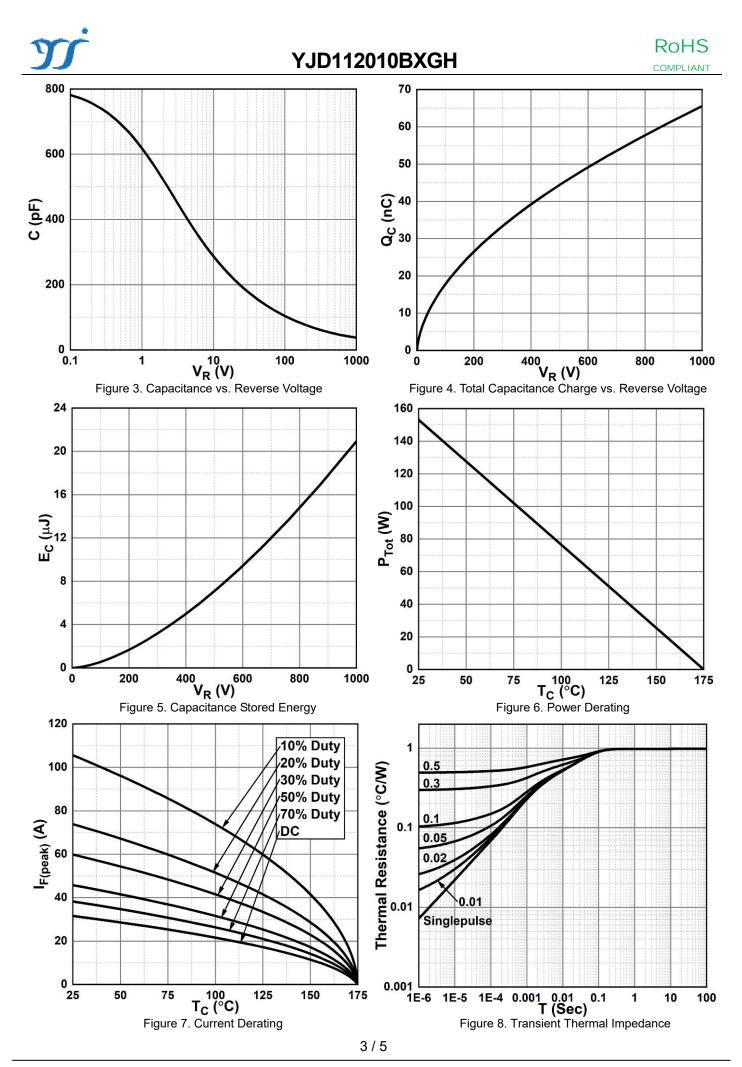
PARAMTETER	SYMBOL	UNIT	TEST CONDITIONS	Тур.	Max.
E-market have been	V _F	V	I _F =10A, T _j =25°C	1.38	1.55
Forward voltage drop			I _F =10A, Tj=175°C	2	-
Deverage lookage surrent		μΑ	V _R =1200V, T _j =25°C	0.5	20
Reverse leakage current	I _R		V _R =1200V, T _j =175°C	8	-
Total capacitive charge	Q _c	nC	V_R =800V, T _j =25°C , Q_C = $\int_0^{VR} C(V) dV$	58	-
	C pF	C pF	V _R =0V, f=1MHZ	813	-
Total capacitance			V _R =400V, f=1MHZ	54	-
			V _R =800V, f=1MHZ	40	-
Capacitance Stored Energy	Ec	μJ	V _R =800V	15	-

■Thermal Characteristics (Ta=25°C Unless otherwise specified)

PARAMETER	SYMBOL	UNIT	VALUE
Thermal resistance	$R_{_{ ext{ hetaJ-C}}}$	°C /W	0.98

■Typical Characteristics

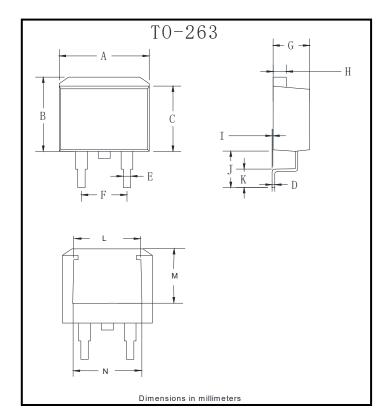




Yangzhou Yangjie Electronic Technology Co., Ltd.



Outline Dimensions



TO-263				
Dim	Min	Max		
А	9.5	11.5		
В	9.7	10.5		
С	8.4	9.0		
D	0.28	0.64		
E	0.68	0.94		
F	4.55	5.6		
G	4.04	5.10		
Н	1.14	1.4		
I	0	0.2		
J	4.9	6.05		
K	1.79	2.79		
L	7.3	7.9		
М	6.2	6.8		
Ν	7.6	8.2		



Disclaimer

The information presented in this document is for reference only. Yangzhou Yangjie Electronic Technology Co., Ltd. reserves the right to make changes without notice for the specification of the products displayed herein to improve reliability, function or design or otherwise.

The product listed herein is designed to be used with ordinary electronic equipment or devices, and not designed to be used with equipment or devices which require high level of reliability and the malfunction of with would directly endanger human life (such as medical instruments, transportation equipment, aerospace machinery, nuclear-reactor controllers, fuel controllers and other safety devices), Yangjie or anyone on its behalf, assumes no responsibility or liability for any damages resulting from such improper use of sale.

This publication supersedes & replaces all information previously supplied. For additional information, please visit our website http:// www.21yangjie.com , or consult your nearest Yangjie's sales office for further assistance.